

Cree® PLCC2 1 in 1 SMD LED CLM1B-RKW/AKW Data Sheet

SMD LEDs is packaged in the industry standard package. These LEDs have high reliability performance and are designed to work under a wide range of environmental conditions. This high reliability feature makes them ideally suited to be used under architectural lighting application conditions.

Its wide viewing angle makes these LEDs ideally suited for channel letter, or architectural lighting applications. The flat top emitting surface makes it easy for these LEDs to mate with light pipes.



FEATURES

- Size (mm): 3.2 x 2.7
- Color and Typical Dominant Wavelength (nm): Red(624) Amber(591)
- Luminous Intensity (mcd) CLM1B-RKW(450-1120) CLM1B-AKW(355-900)
- Viewing Angle: 120 degree
- Lead-Free
- RoHS Compliant

APPLICATIONS

- Light Strip
- Architectural Lighting
- Channel Letter



Absolute Maximum Ratings ($T_A = 25^{\circ}C$)

| Items | Symbol | Absolute Maximum Rating | Unit |
|---------------------------------------------------------|-------------------|-------------------------|------|
| | | RKW/AKW | |
| Forward Current | I _F | 50 | mA |
| Peak Forward Current Note | I _{FP} | 200 | mA |
| Reverse Voltage | V _R | 5 | V |
| Power Dissipation | P _D | 130 | mW |
| Operation Temperature | T _{opr} | -40 ~ +100 | °C |
| Storage Temperature | T _{stg} | -40 ~ +100 | °C |
| Junction Temperature | T, | 110 | °C |
| Junction/Ambient | R _{THJA} | 450 | °C/W |
| Junction/Solder Point | R _{thjs} | 300 | °C/W |
| Electrostatic Discharge Classification(MIL-STD-883E) | ESD | Cla | ss 2 |

Note: Pulse width ≤ 0.1 msec, duty cycle $\leq 1/10$.

Typical Electrical & Optical Characteristics (T_A = 25^{\circ}C)

| Characteristics | Color | Symbol | Condition | Unit | Minimum | Typical | Maximum |
|--------------------------|---------|----------------|------------------------|------|---------|---------|---------|
| Forward Voltage | RKW/AKW | V _F | I _F = 20 mA | V | | 2.1 | 2.6 |
| Reverse Current | RKW/AKW | I _R | $V_{R} = 5 V$ | μΑ | | | 10 |
| Dansing at Ways law ath | RKW | λ_{D} | $I_F = 20 \text{ mA}$ | nm | 618 | 624 | 630 |
| Dominant Wavelength | AKW | λ_{D} | I _F = 20 mA | nm | 584 | 591 | 596 |
| Louis to an a Taban star | RKW | Iv | I _F = 20 mA | mcd | 450 | 650 | |
| Luminous Intensity | AKW | Iv | I _F = 20 mA | mcd | 355 | 600 | |
| 50% Power Angle | RKW/AKW | 201/2 | I _F = 20 mA | deg | | 120 | |

Copyright © 2009 Cree, Inc. All rights reserved. The information in this document is subject to change without notice. Cree and the Cree logo are registered trademarks of Cree, Inc.

Cree, Inc. 4600 Silicon Drive Durham, NC 27703 USA Tel: +1.919.313.5300 Fax: +1.919.313.5778 www.cree.com/ledlamps



Intensity Bin Limit ($I_F = 20 \text{ mA}$)

| Red(CLM1 | B-RKW) |
|----------|--------|
|----------|--------|

| Bin Code | Min.(mcd) | Max.(mcd) |
|----------|-----------|-----------|
| Ua | 450 | 560 |
| Ub | 560 | 710 |
| Va | 710 | 900 |
| Vb | 900 | 1120 |

| Amber (CLM1B-AKW) | | | | | | | |
|-------------------|-----------|-----------|--|--|--|--|--|
| Bin Code | Min.(mcd) | Max.(mcd) | | | | | |
| Tb | 355 | 450 | | | | | |
| Ua | 450 | 560 | | | | | |
| Ub | 560 | 710 | | | | | |
| Va | 710 | 900 | | | | | |

Tolerance of measurement of luminous intensity is $\pm 10\%$.

Color Bin Limit ($I_F = 20 \text{ mA}$)

| Red (CLM1B-RKW) | | | | |
|-----------------|----------|----------|--|--|
| Bin Code | Min.(nm) | Max.(nm) | | |
| RA | 618 | 630 | | |

Amber (CLM1B-AKW)

| Bin Code | Min.(nm) | Max.(nm) |
|----------|----------|----------|
| A2 | 584 | 587 |
| A3 | 587 | 590 |
| A4 | 590 | 593 |
| A5 | 593 | 596 |

Tolerance of measurement of dominant wavelength is ±1 nm

Copyright © 2009 Cree, Inc. All rights reserved. The information in this document is subject to change without notice. Cree and the Cree logo are registered trademarks of Cree, Inc.

Cree, Inc. 4600 Silicon Drive Durham, NC 27703 USA Tel: +1.919.313.53700 Fax: +1.919.313.5778 www.cree.com/ledlamps



Order Code Table*

| | | Luminous Int | ensity (mcd) | Dominant Wavelength | | | | |
|-------|--------------------|---------------|--------------|---------------------|--------------|--------------|--------------|--------------|
| Color | Kit Number | Viewing Angle | Min. | Max. | Color Bin | Min. (nm) | Color Bin | Max. (nm) |
| Red | CLM1B-RKW-CUaVbAA3 | 120 | 450 | 1120 | RA | 618 | RA | 630 |
| Red | CLM1B-RKW-CUbVbAA3 | 120 | 560 | 1120 | RA | 618 | RA | 630 |

| | | | Luminous Intensity (mcd) | | Dominant Wavelength | | | |
|-------|--------------------|---------------|--------------------------|------|---------------------|--------------|--------------|--------------|
| Color | Kit Number | Viewing Angle | Min. | Max. | Color Bin | Min. (nm) | Color Bin | Max. (nm) |
| Amber | CLM1B-AKW-CTbVa253 | 120 | 355 | 900 | A2 | 584 | A5 | 596 |
| Amber | CLM1B-AKW-CUaVa353 | 120 | 450 | 900 | A3 | 587 | A5 | 596 |
| Amber | CLM1B-AKW-CUbVa353 | 120 | 560 | 900 | A3 | 587 | A5 | 596 |

Notes:

1. The above kit numbers represent order codes which include multiple intensity-bin and color-bin codes. Only one intensity-bin code and one color-bin code will be shipped on each reel.

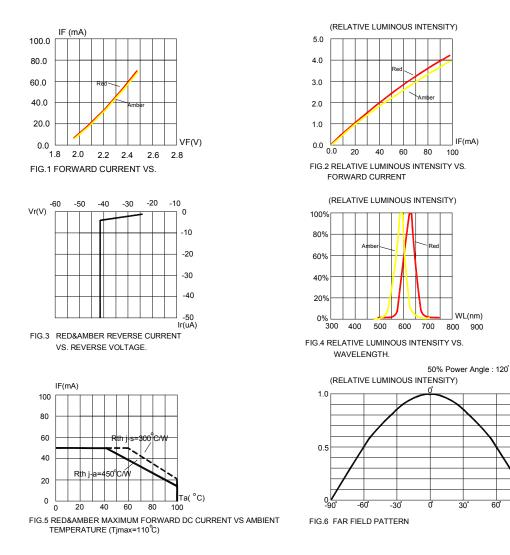
Single intensity-bin code and single color-bin codes will not be orderable.

2. Please refer to the "Cree LED Lamp Reliability Test Standards" document for reliability test conditions.

3. Please refer to the "Cree LED Lamp Soldering & Handling" document for information about how to use this LED product safely.



Graphs



The above data are collected from statistical figures which do not necessarily correspond to the actual parameters of each single LED. Hence, these data will be changed without further notice.

Copyright © 2009 Cree, Inc. All rights reserved. The information in this document is subject to change without notice. Cree and the Cree logo are registered trademarks of Cree, Inc.

Cree, Inc. 4600 Silicon Drive Durham, NC 27703 USA Tel: +1.919.313.5300 Fax: +1.919.313.5778 www.cree.com/ledlamps

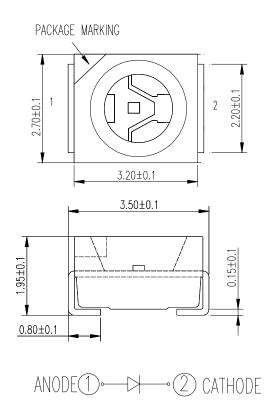
Angle

60



Mechanical Dimensions

All dimensions are in mm.



Notes

RoHS Compliance

The levels of environmentally sensitive, persistent biologically toxic (PBT), persistent organic pollutants (POP), or otherwise restricted materials in this product are below the maximum concentration values (also referred to as the threshold limits) permitted for such substances, or are used in an exempted application, in accordance with EU Directive 2002/95/EC on the restriction of the use of certain hazardous substances in electrical and electronic equipment (RoHS), as amended through April 21, 2006.

Vision Advisory Claim

Users should be cautioned not to stare at the light of this LED product. The bright light can damage the eye.

Copyright © 2009 Cree, Inc. All rights reserved. The information in this document is subject to change without notice. Cree and the Cree logo are registered trademarks of Cree, Inc.

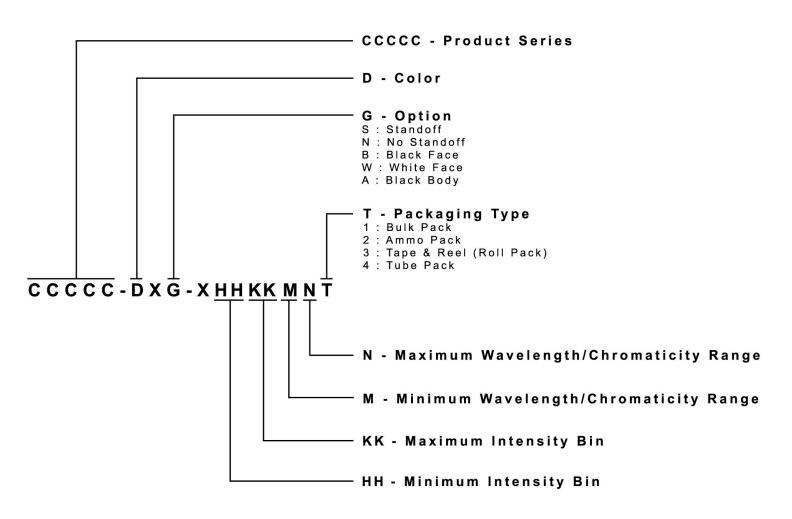
Cree, Inc. 4600 Silicon Drive Durham, NC 27703 USA Tel: +1.919.313.5778 Fax: +1.919.313.5778 www.cree.com/ledlamps



Kit Number System

Cree LED lamps are tested and sorted into performance bins. A bin is specified by ranges of color, forward voltage, and brightness. Sorted LEDs are packaged for shipping in various convenient options. Please refer to the "Cree LED Lamp Packaging Standard" document for more information about shipping and packaging options.

Cree LEDs are sold by order codes in combinations of bins called kits. Order codes are configured in the following manner:

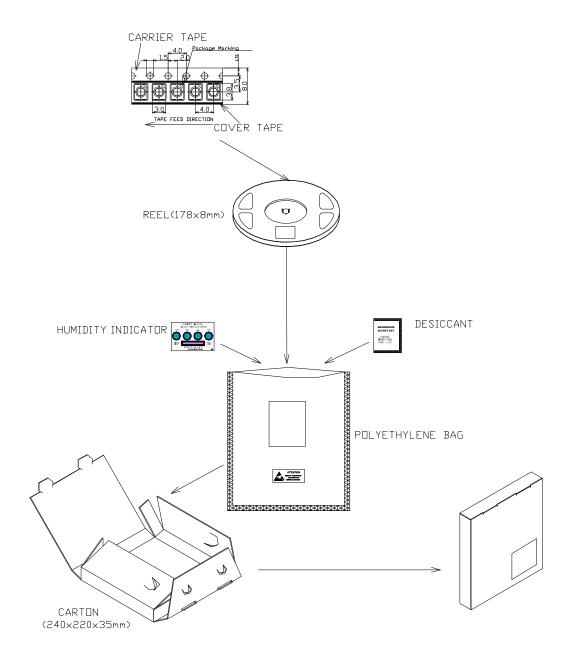


Cree, Inc. 4600 Silicon Drive Durham, NC 27703 USA Tel: +1.919.313.53708 Fax: +1.919.313.5778 www.cree.com/ledlamps



Packaging

- The boxes are not water resistant and they must be kept away from water and moisture.
- The LEDs are packed in cardboard boxes after packaging in normal or anti-electrostatic bags.
- Cardboard boxes will be used to protect the LEDs from mechanical shocks during transportation.
- The reel pack is applied in SMD LED.
- Max 2000 pcs per reel.



Cree, Inc. 4600 Silicon Drive Durham, NC 27703 USA Tel: +1.919.313.5300 Fax: +1.919.313.5778 www.cree.com/ledlamps

Copyright © 2009 Cree, Inc. All rights reserved. The information in this document is subject to change without notice. Cree and the Cree logo are registered trademarks of Cree, Inc.