
## **SMT MICRO HEADER & SOCKET**

(1.27 mm) .050" PITCH • FTR/RSM SERIES



FTR Mates:

RSM, SMS, SLM

### RSM

Mates:

FTR, HTMS, HDWM, DWM, TML, ZML, TMS

### **SPECIFICATIONS**

Insulator Material:

Black Liquid Crystal Polymer Contact Material: RSM: Phosphor Bronze **Terminal Material:** FTR: Phosphor Bronze

Plating:

Au or Sn over 50 μ" (1.27 μm) Ni **Current Rating (FTR/RSM):** 

3.1 A per pin (2 pins powered)

(2 pins powered)

Operating Temp Range:

FTR: -55 °C to +105 °C with Tin;

FTR: -55 °C to +125 °C with Gold RSM: -55 °C to +125 °C

Lead Size Accepted:

RSM: (0.46 mm) .018" SQ

Insertion Depth:

RSM: Top Entry -

RSM: Top Entry = (2.64 mm) .104"to (5.84 mm) .230" with (0.38 mm) .015" wipe, or pass-through. RSM: Bottom Entry =

(5.49 mm) .216" minimum (Add board thickness for correct post OAL)

Lead-Free Solderable:

SMT Lead Coplanarity:

RSM: (0.10 mm) .004" max FTR: (0.10 mm) .004" max (02-20) FTR: (0.15 mm) .006" max (21-

\*(.004" stencil solution may be available; contact IPG@samtec.com)

# PER ROW

(1.27) .050 x No. of Positions

02 thru 40

Specify LEAD **STYLE** from chart

LEAD

**STYLE** 

### **PLATING OPTION**

10 μ" (0.25 μm) Gold on post, Matte Tin on tail

## -G

= 10 µ" (0.25 µm) Gold on post, Gold flash on tail

## OPTION

-S = Single Row

-D = Double Row

A
(5.84) .230
(2.54) .100
(3.18) .125
(4.83) .190
(5.21) .205

-53 (7.24) .285 -54 (8.51) .335 -55 (9.91) .390 -56 (10.29) .405

# -57 (10.92) .430

-LC

## **OPTION**

-"XX" = Polarized

-A

= Alignment Pin (5 positions min. for –D) (Metal or plastic at Samtec discretion) (Not available with -LC)

= Locking Clip
(6 positions min. for –D)
(Not available with -A)
(Manual placement required)

= Plastic Pick & Place Pad (5 positions min. for –D) (8 positions min. for –S)

-TR

= Tape & Reel (4 positions min. for –S)

= Full Reel Tape & Reel (must order max. quantity per reel; contact Samtec for quantity breaks) (4 positions min. for –S)

### **PROCESSING**



(2.54)

02 thru 36

02

PLATING OPTION

= 10 μ" (0.25 μm)

Gold on contact,

Matte Tin on tail

-A

**ROW** OPTION

-S = Single Row

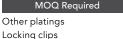
-D

**-K** = (6.25 mm) .246" DIA

= Double Row

## **ALSO AVAILABLE**

Locking clips



**OPTION** 

Polyimide film Pick & Place Pad (5 positions minimum for –D) (7 positions minimum for –S)

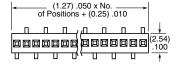
## -P


= Plastic Pick & Place Pad (5 positions minimum for -D) (6 positions minimum for –S)

-TR = Tape & Reel

### -FR

= Full Reel Tape & Reel (must order max. quantity per reel; contact Samtec for quantity breaks)









Some lengths, styles and options are non-standard, non-returnable