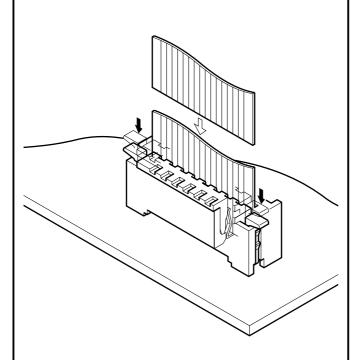




The FDZ connector, a Zero Insertion Force (ZIF) connector, was developed to connect FPC and membrane switch leads. This combination of features allows greater freedom in internal wiring designs. No force is required to insert the leads. Once inserted, the leads are securely held and locked by moving the slide. The contact is double-sided to ensure greater reliability.



### Features -

#### Double-sided contact

The contact is double-sided, thus providing redundant and highly reliable contact with FPC and membrane switch leads. This allows greater freedom in specifying the membrane switch lead conducting surfaces for use in keyboards.

#### Zero insertion force and locking mechanism

A ZIF mechanism increases wear resistance and extends the connector's mating life. The leads are securely connected by simply moving the slide. This greatly reduces the damage to the conducting surfaces of the leads. This mechanism is therefore ideal for silver-paste carbon-printed pattern leads which are susceptible to wear. The slide also has a hook to ensure secure contact and a tight hold.

#### • Temporary board retention feature

The contact solder tail has a board retention feature that allows the connector to be temporarily held on the printed circuit board while it is being soldered. As a result, the connector can be located accurately in the finished product.

### Boss for polarity identification

A boss (projection) on the bottom of the housing prevents improper insertion in the printed circuit board and provides greater mounting stability.

### Flux is not a problem

The bottom of the connector housing is raised 2.0mm (.079") from the surface of the printed circuit board. This prevents flux being trapped under the connector. In addition, the central section of the contact has a special form that prevents flux from rising into the connector due to capillary action.

Caution: Flux level should be lower than the printed circuit board.

## Specifications

- Current rating: Tin-plated copper foil lead/1.0A AC, DC Silver paste carbon-pinted lead/50mA AC, DC
- Voltage rating: 250V AC, DC
- Temperature range: -40°C to +85°C (including temperature rise in applying
- electrical current)
  Contact resistance: <Tin-plated copper foil lead> Initial value/30m max.
   After environmental testing/40m max.
   Silver paste carbon-printed lead> Initial value/10 max.
   After environmental testing/15 max.
- Insulation resistance: 1,000M min.
- Withstanding voltage: 1,200V AC/minute
- Applicable FPC and membrane switch lead:
  - Lead pitch/2.54mm(.100")
  - Lead width/1.3mm(.051")
  - Mating part thickness/125 micron(.005")
- Applicable PC board thickness: 1.6mm(.063")
- <Note>FPC to be actually used should be checked for applicability.
- \* Contact JST for details.

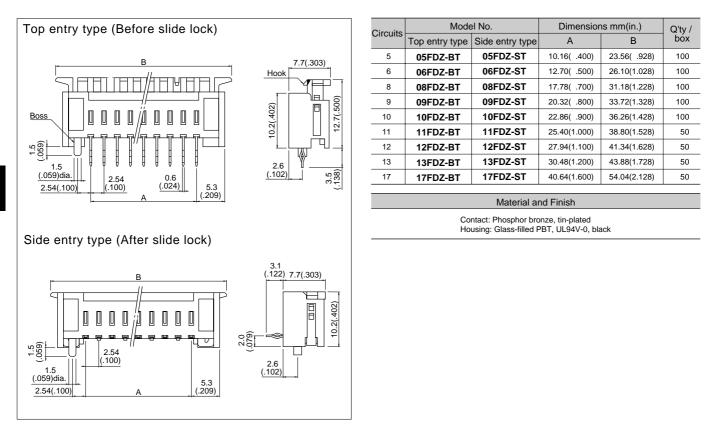
### Standards

Recognized E60389

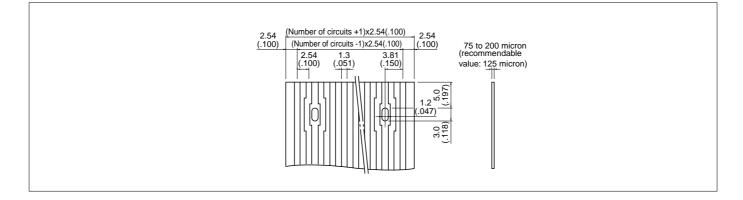
GF Certified LR20812

## **FDZ** CONNECTOR

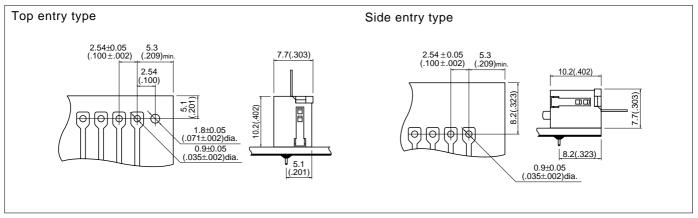
### Connector



### Lead section dimensions of FPC



# **FDZ** CONNECTOR



### PC board layout (viewed from soldering side) and Assembly layout

Note:

Tolerances are non-cumulative: ±0.05mm(±.002") for all centers.
 Hole dimensions differ according to the kind of PC board and piercing method. The dimensions above should serve as a guideline. Contact JST for details.