SNAP-IN PC CLIPS





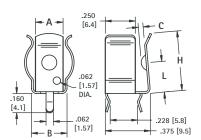
- Available for "A" · "AAA" · "AAA" · "AAAA" · "N" size batteries
 Mounts securely to the PC board with advanced "Span
- Mounts securely to the PC board with advanced "Snap-In" design for thru hole mounting
- . "Snap-In" clip holds firmly for wave soldering
- · Reliable spring tension assures low contact resistance
- · Low profile, economical design
- · Retains battery securely to withstand shock and vibration

for Patrary Contact Levent

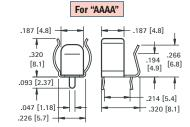
No Ears



For "A" · "AA" · "AAA" · "N"



Refer to page 25 for Battery Contact Layout & Mounting Details



MATERIAL: .010 (.25) thick Spring Steel, Tin Nickel Plate

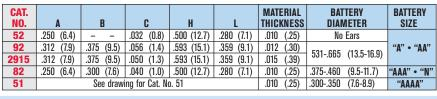
Mounting Detail

-.055 [1.40] DIA.

-.236 |-...

MATERIAL:

Spring Steel Tin Nickel Plate



SURFACE MOUNT BATTERY CLIPS

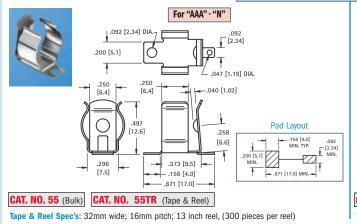
AVAILABLE ON TAPE AND REEL

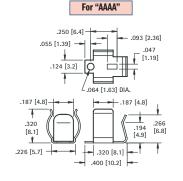
- · Low profile for densely packed PCBs
- "Flow-Hole" SMT solder tail design for increased joint strength
- Retains cell securely, withstands shock and vibration
- All conductive polystyrene carrier tape meets ANSI/EIA -481 standard

CAT. NO. 51

MATERIAL: .010 (.25) thick Spring Steel, Tin Nickel Plate

Refer to page 25 for Battery Contact Layout & Mounting Details







Pad Layout

[3.2] MIN.

CAT. NO. 50 (Bulk) CAT. NO. 50TR (Tape & Reel)

Tape & Reel Spec's: 24mm wide; 16mm pitch; 13 inch reel, (500 pieces per reel)

ECONOMY CONTACTS

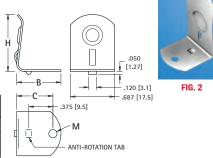
For "AA" • "C" • "D"

- Designed for mounting in self-contained, non-metallic battery compartments.
- Reliable spring tension assures low contact resistance.
- Recessed contact holds battery in place.
- · All clips have anti-rotation tab.

MATERIAL: .016 (.41) thick Spring Steel, Nickel Plate

CAT. NO.	FIG. No.	В	C	Н	M MTG. HOLE	CELL SIZE
206	1	.625 (15.9)	.480 (12.2)	.500 (12.7)	.128 (3.3)	"AA"
207	2	.687 (17.4)	.547 (13.9)	.875 (22.2)	.128 (3.3)	"C"
208	2	.750 (19.1)	.562 (14.3)	1.260 (32.0)	.128 (3.3)	"D"

Refer to page 25 for Battery Contact Layout & Mounting Details





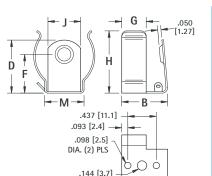
RUGGED STEEL BATTERY CLIPS

For "AA" · "C" · "D"



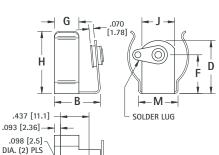
SPECIFICATIONS Clips: Spring Steel, Nickel Plate Contact Eyelets: Brass, Nickel Plate Insulating Washers: Moisture Proof, Resin Impregnated Fibre Solder Lugs: Brass, Tin Plate

· Available with insulated or non-insulated contact. Positive contact grips battery securely.



DIA.

EAR FOR SOLDERING





DWG. 2 Insulated Contact

DWG. 1	
Non-Insulated	Contact

CAT. NO.	DWG. NO.	В	C	D	F	G	Н	J	М	STEEL THICKNESS	BATTERY DIAMETER Min Max.	CELL Size
86	1	.703 (17.9)	.391 (9.9)	.812 (20.6)	.593 (15.1)	.375 (9.5)	.937 (23.8)	.500 (12.7)	.605 (15.4)	.020 (.51)	.875 to 1.125 (22.2 to 28.6)	"C"
87	2		` '		, ,	, ,	` '	. ,	, ,			
88	2	.775 (19.7)	.463 (11.8)	1.075 (27.3)	.750 (19.1)	.437 (11.1)	1.187 (30.1)	.500 (12.7)	.609 (15.5)	.020 (.51)	1.187 to 1.350 (30.1 to 34.3)	"D"
89	1	. (. ,	,		,		, (,,,	,	(,	(. ,		
99	1	.703 (17.9)	.391 (9.9)	.609 (15.5)	.375 (9.5)	.375 (9.5)	.609 (15.5)	.312 (7.9)	.353 (9.0)	.015 (.39)	.531 to .650 (13.5 to 16.5)	"AA"
100	2	.100 (11.0)	.001 (0.0)	.003 (13.3)	.010 (0.0)	.010 (0.0)	.003 (10.0)	.012 (1.0)	.000 (0.0)	.010 (.00)	.551 (0.00 (15.5 (0.10.5)	MM

.144 [3.7]

DIA.

BATTERY RETAINER CLIPS

- Prevents battery from loosening in battery holder
- Retainer clip slips on the ears of the battery holder clip





Retainer for "AA" or cells with diameters of .532 (13.5) to .562 (14.3). Used with Keystone Battery Clips Cat. No. 91, 92, 95, 99, 100 and 2915.

MATERIAL: Stainless Steel

CAT. NO. 61



Retainer for "C" cells or similar size batteries to 1.032 (26.2) diameter. Used with Keystone Battery Clips Cat. No. 86, 87, 93 and 222.

MATERIAL: Spring Steel, Nickel Plate

CAT. NO. 62



Retainer for "D" cells or similar size batteries to 1.343 (34.1) diameter. Used with Keystone Battery Clips Cat. No. 88, 89 and 94.

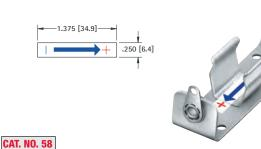
MATERIAL: Spring Steel, Nickel Plate

CAT. NO. 63

POLARITY INDICATING LABEL

- No Gluing or Wetting Needed
- Pressure Sensitive Adhesive Back
- Economical
- · Adheres To All Surfaces

Recommended where proper polarity of battery insertion or circuit polarity is to be shown. Labels are two color, (+) positive side red; arrow, (-) negative side blue.



BATTERY SPRING CONTACTS

For "A" • "AA" • "C" • "D"

Easy to assemble with eyelets or rivets. Refer to page 124.



	Н-	A - A - B
--	----	-----------

NT) CONTACT (BACK) CONTACT

CAT. NO.	Н	A	В	C	MATERIAL	CELL Size
211				. (,	.025 (.64) Dia. Spring Steel, Nickel Plate	"A" • "AA"
211-D	.850 (21.6)	.650 (16.5)	.162 (4.1)	.300 (7.6)	.040 (1.0) Dia. Spring Steel, Nickel Plate	"C" • "D"

INSULATED POLARIZING WASHERS

Prevents improper connection of battery which may cause damage to electronic equipment. Washers hold securely when snapped over eyelets. Used on our standardized battery holders. For "AA", "C" & "D" cells.





CAT. NO. 59 (RED)

CAT. NO. 60 (BLACK)

Tel (718) 956-8900 • Fax (718) 956-9040

(800) 221-5510 • kec@keyelco.com

MATERIAL: Molded Polyethylene

